
ALUCORE®

AT A GLANCE

All you need to know about the aluminium composite panel with a honeycomb core

English







THE PRODUCT

AT A GLANCE

- · high rigidity with low weight
- visually appealing, even surfaces
- · good air-borne sound insulation
- different thicknesses and formats
- · particularly well-suited as carrier material for the most differing surfaces and coatings
- · easy to process
- approvals for specific applications
- short delivery times
- · cut to size on request

ALUCORE® is an aluminium sandwich-type panel with high rigidity and extremely low weight. In contrast to conventional honeycomb composite panels, the system components, i.e. the "aluminium core" and the coil-coated "aluminium cover sheets" are bonded in a continuous process. The advantages are product quality and surface evenness; the material does not become brittle-hard but shows tough and resilient properties and an excellent peel strength. Following in the footsteps of the ALUCOBOND® trademark, ALUCORE® is the ideal material for a host of applications in transport, architecture or industrial production.





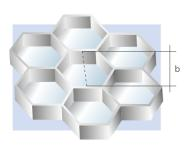
Structure

H: total thickness (5.5 - 25 mm)

L: length (2000 - 9600 mm)

d1: thickness of Al cover sheet (front side 0.5 / 1.0 mm)

d2: thickness of Al cover sheet (rear side 0.5 / 1.0 mm)



The honeycomb core consists of aluminium foils made of the alloy AlMn (EN AW 3003)

Cell size b: 9.5 mm. The cover sheets of the ALUCORE® panels consist of corrosion-resistant Peraluman alloys (AIMg) and may be used in a deco-rative or functional manner, depending on the purpose of application.

DELIVERY PROGRAMME

All standard formats available from stock (Delivery within 2 weeks ex works)

ALUCORE® (both sides p	oolyester lacquer platinum white, b	oth sides protective foil)		
Standard thickness [mm]	Standard width [mm]	Standard length [mm]		
6	1250	2500 / 6250		
6	1500	6250		
10	1250	2500 / 6250		
10	1500	6250 2500 / 6250 6250		
15	1250			
15	1500			
20	1250	2500 / 6250		
20	1500	6250		
25	1250	2500 / 6250		
25	1500	6250		

Other thicknesses and formats on request

ALUCORE® / ALUCORE® A2 (one/both side(s) polyester or PVDF lacquer, one/both side(s) protective foil)						
Standard thickness [mm]	Standard width [mm]	Length [mm]				
6	1250 / 1500	2000 – 9600				
10	1250 / 1500	2000 – 9600				
10.5	1250 / 1500	2000 – 9600				
15	1250 / 1500	2000 – 9600				
20	1250 / 1500	2000 – 9600				
25	1250 / 1500	2000 – 9600				

ALUCORE® lite (both sides mill finish, without protective foil)							
Standard thickness [mm]	Standard width [mm]	Length [mm]					
6	1250 / 1500	2000 – 9600					
10	1250 / 1500	2000 – 9600					





COLOURS AND SURFACES

Further colours and surfaces on request.

DIMENSIONAL TOLERANCES

 $\label{eq:mill-finished} Thickness: \pm~0.2~mm~(mill-finished~|~stove-lacquered)\\ Width: -0~/~+4~mm$ Lengths 2000 – 4000 mm: -0 / +4 mm Lengths 4001 – 9000 mm: -0 / +6 mm

APPROVALS AND FIRE CLASSIFICATION

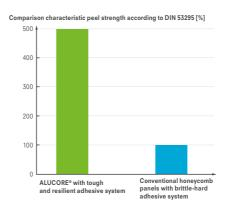
Shipbuilding						
Country	Test according to	Classification				
EU* US*	MED approval (EC type approval certificate, steering wheel) US Coast Guard Approval IMO FTP Code Part 2 and 5	Modules B and D Surface materials and floor coverings with low flame- spread characteristics (decorative veneers and floor coverings)				
global*	Type approval certificate by DNV GL IMO FTP Code Part 1	Class C non-combustible				
Rail vehicles						
EU	EN 45545	HL3 (for R1, R7, R17)				
Building consti	ruction					
EU	EN 13501-1	Class A2-s1, d0 (ALUCORE® A2)				
		Class B-s1, d0				

^{*} Also applies to ALUCORE® lite

RIGIDITY COMPARED WITH THICKNESS AND WEIGHT



CHARACTERISTIC PEEL STRENGTH ACCORDING TO DIN 53295



SHIPBUILDING



Economic – balcony partitioning using ALUCORE®

In the shipbuilding industry, ALUCORE® plays an important role due to fire-protection standards and the necessary weight reduction.

Thanks to its very light weight combined with its economic workability, the composite panel is used – particularly in the interior of the ship – for the ceilings, walls or furniture and in the outer area for balcony partitioning. In all the applications, the material offers optimum strength values at the same time.

INTERIOR CONSTRUCTION



Individual – interior construction using ALUCORE®

Whether for cleanrooms, partitions, light-weight containers, cabins for machine tools, wind tunnels, lifting platforms, lifts, etc., ALUCORE® is the ideal material for industrial applications.

For example, using large-format, curtain wall ALUCORE* panels, it is possible to create an individual interior design in stairways and public areas, fast building systems in hat-profile construction can be implemented, or ground areas can be fitted with assembly systems for control rooms, navigating bridges and platforms. The honeycomb panels are also excellently suited as a carrier material for HPL, veneers, foils or paint.

Simple processing using commercially available tools on site and the possibility of a flexible adaptation of the modular dimension and fixation method offer the construction workers the greatest possible comfort.

ARCHITECTURE



Stable – large, self-supporting roof with ALUCORE® cladding

Unique, mechanical properties, paired with excellent processing and aesthetic features make ALUCORE® the preferred material in facade cladding and roofing for planners, architects and designers.

With this decorative construction material with its even surface and high rigidity, innovative mounting systems for wall cladding and roofing can be implemented in a technically flawless manner.

Even applications with very demanding technical requirements, e.g. large self-supporting roofs or elements that are exposed to extremely high wind loads, can be constructed using ALUCORE*. In comparison with other materials, ALUCORE* therefore has a high rigidity and an extremely low weight and offers decisive advantages due to the high tensile strength of the cover sheets.

RAIL AND TRANSPORT VEHICLE CONSTRUCTION



Light weight – rail vehicle interior construction in ALUCORE®

Today's strict economic and ecological conditions demand the implementation of sustainable structural materials in the field of transport that are lightweight, stable and fully recyclable.

In rail and transport vehicle construction, particularly the light weight and the high rigidity speak in favour of using ALUCORE*. Due to the lightweight construction, the ${\rm CO_2}$ emission can be significantly reduced and at the same time, there is less burden on the congested and restricted rail and road networks. ALUCORE* is recyclable, i.e. the panels are fed back into the material cycle and used for producing new material.

ALUCORE* composite panels are excellently suited for special interior cladding, as well as for wall cladding and roofing in rail vehicle construction, for superstructures for lorries, for cabins, doors and flap systems.

PROCESSING



CUTTING



MILLING



DRILLING



FOLDING



RENDING



PRESS FORMING



JOINTING, FIXING



EDGE COVERING



LAMINATING



LACQUERING, SPRAYING



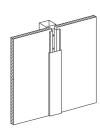
PRINTING



GLUFING

APPLICATION EXAMPLES

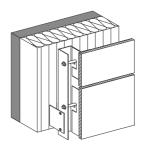
INTERIOR CLADDING



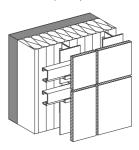
CLAMPED



SUSPENDED for vertical panel layout



SUSPENDED for horizontal panel layout



INTERESTING DETAILS

ENVIRONMENT/RECYCLING/QUALITY

During the life cycle of ALUCORE® panels, no substances containing CFC are set free at any time. ALUCORE® can be fully recycled, i.e. the panels are fed back into the material cycle and used in the production of new material. For 3A Composites GmbH, effective, continuous environmental protection is a main priority. It is of utmost importance to preserve natural resources in order to ensure a livable tomorrow for future generations. It commits itself to continuous self-improvement programmes for environmental protection, many of which go above and beyond government regulations. It is also in this area that 3A Composites GmbH strives to be a leader in its field. We were one of the first companies to develop our own environmental management system which is regularly audited by independent auditors. The certification according to EN ISO 14001 speaks for itself.

STORAGE/ HANDLING

Make sure to protect ALUCORE® panels against rain, any wetness penetrating the pallets and the formation of condensation. It is recommended to store a maximum of 6 pallets of identical size stacked on top of each other. Storage exceeding 6 months should be avoided, otherwise it could be difficult to remove the protective foils. When stacking the panels, nothing should be placed in between them, as this could produce marks on the panels.

INSTALLATION

To avoid possible reflection differences (does not apply to solid colours), we recommend installing the panels in the same direction as marked on the protective peel-off foil. Colour variations may occur between panels originating from different production batches. To ensure colour consistency, the total requirement for a project should be placed in one order.

PROTECTIVE FOIL / CLEANING / MAINTENANCE

We recommend removing the protective foil as soon as possible after the installation. Due to UV radiation, it may occur that residual glue sticks to the surface of the panels. Do not mark the protective foils and panel surfaces with ink (markers), adhesive tape or labels. The solvents or softeners could damage the lacquered surface. Make sure to remove the protective foil as soon as possible after installation, as prolonged exposure to the elements could make the foil difficult to remove. The frequency of cleaning depends on the design and on the degree of soiling resulting therefrom.

WARRANTY

ALUCORE® stands for high quality and longevity. Warranties according to the product specification and approved field of application can be obtained upon request.

ALUCORE® FOR TRANSPORT, INDUSTRY AND ARCHITECTURE

Light-weight containers, cabins for machine tools, wind tunnels, cleanroom claddings, partitions, ship furniture, lifts... ALUCORE® provides an enormous variety of industrial applications. We offer back-up service for builders and construction companies even in the planning phase by providing samples, detailed technical information and individual testing procedures. Our ultimate aim is total customer satisfaction through efficiency and economy.

In view of the strict financial and ecological restrictions, the transport industry is increasingly calling for materials which are light, stable and fully recyclable. ALUCORE* completely fulfills these requirements. The honeycomb composite panels, for example, are preferred in the exterior and interior of ships because composite panels for walls, doors and ceilings are easily processed and offer optimum strength. ALUCORE* composite panels are highly suitable for use in rail and transport vehicles such as special interior cladding, walls and ceilings, superstructures for lorries as well as doors and flap systems.

Planners, architects and designers appreciate and favour ALUCORE* because it combines mechanical properties such as the tensile strength of the cover sheets with outstanding processing and aesthetic features. Since it is clean and easily fabricated with perfect details, a great variety of applications, e.g. for façade cladding and roofing, is possible with the use of ordinary tools. ALUCORE* is also increasingly used in interior design. The flat, decorative and rigid material is ideal for innovative fastening systems for ceiling and wall claddings in the interior and in the outer area.

Owing to the variety of possible alternative surfaces and colours, designers have a vast range of options. Another plus point is that the panels are highly suitable for lacquering. All standard and special colours comply with the standards of the European Coil Coating Association (ECCA).

TECHNICAL DATA

Standard thickness [mm]				AL	ALUCORE® lite					
		Unit	6	10	10.5	15	20	25	6	10
Cover sheet thickness, front side		[mm]			1	.0			0	.5
Cover sheet thickness, rear side		[mm]	0.5	0.5	1.0	1.0	1.0	1.0		.5
Weight		[kg/m²]	4.7	5.0	6.3	6.7	7.0	7.3	3.4	3.6
Technical properties										
Section modulus	W	[cm ³ /m]	2.5	4.5	8.63	13.1	18.1	23.1	2.5	4.5
Rigidity	E·J	[kNcm²/m]	7100	21 900	34 800	75 500	138 900	221 600	5 800	17 300
Alloy of cover sheet (accord. to EN 485-2 / EN 1396:2007)			EN AW-5005A (AIMg1) EN AW-5005A (AIMg1) H28/H48 (H22 / H42)				EN AW 5005A (AIMg1)			
Modulus of elasticity	Е	[N/mm ²]			70	000			70 000	
Tensile strength of cover sheets	R _m	[N/mm ²]		≥ 125			≥ 185 (125))	≥ 125	
0.2% Proof stress	R _{p0,2}	[N/mm²]		≥ 80			≥ 160 (80)		≥ 80	
Elongation	A ₅₀	[%]	≥ 5 ≥ 2 (5)				≥ 5			
Linear thermal expansion	α		2.4 mm/m at 100° C temperature difference						2.4 mm/m at 100° C temperature difference	
Core										
Bare compressive strength		[N/mm²]			appro	ox. 2.5			approx. 2.6	
Cell size		[inch] [mm]	3/8 (9.5)				3/8 (9.5)			
Surface										
Lacquering			both sides polyester platinum white or fluoropolymer lacquer (e.g. PVDF), one or both sides					both sides mill finish		
Brilliance (standard)		[%]	25–40					501110100		
Hardness (pencil hardness)			HB-F							
Acoustical properties										
Sound absorption factor	$\alpha_{\rm s}$		0.05					0.05		
Air-borne sound insulation index (accord. to ISO 717-1, ISO 140-3)	R _w	[dB]	21	21	21	22	23	25	appr	ox. 20
Thermal properties										
Thermal conductivity (depends on total panel thickness incl. cover sheets)	λ	[W/mK]	0.95	1.35	1.42	1.78	2.25	2.70	0.90	1.30
Thermal resistance	R	[m ² K/W]	0.0063	0.0074	0.0074	0.0084	0.0089	0.0093	0.006	0.008
Heat transition coefficient	U	[W/m ² K]	5.67	5.64	5.64	5.61	5.59	5.58		
Temperature resistance		[°C]			-40 t	o +80			-40 t	o +80

Boundless possibilities.